# SIEMENS

## Data sheet

## 3RF21 50-1AA26



SEMICOND. RELAY 3RF2, 1-PHASE WIDTH 22.5MM, 50A 48-600V / 110-230VAC SCREW CONNECTION

General technical data:			
product brand name		SIRIUS	
Product designation		solid-state relay	
Product function		zero-point switching	
Number of poles for main current circuit		1	
Protection class IP		IP20	
Product designation _1 of the accessories that can be ordered		terminal cover	
Manufacturer's article number _1 of the accessories that can be ordered		<u>3RF2900-3PA88</u>	
Product designation _2 of the accessories that can be ordered		power regulator	
Manufacturer's article number _2 of the accessories that can be ordered		<u>3RF2950-0HA36</u>	
Product designation _4 of the accessories that can be ordered		load monitoring	
Manufacturer's article number _4 of the accessories that can be ordered		<u>3RF2950-0GA36</u>	
Ambient temperature			
<ul> <li>during operation</li> </ul>	°C	-25 +60	

	<b>^</b>	55
during storage	°C	-55 +80
Installation altitude at height above sea level maximum	m	1 000
Vibration resistance acc. to IEC 60068-2-6		20
Shock resistance acc. to IEC 60068-2-27		2g 15g / 11 ms
Equipment marking acc. to DIN 40719 extended		K
according to IEC 204-2 acc. to IEC 750		r.
Equipment marking acc. to DIN EN 61346-2		Q
Number of NC contacts for auxiliary contacts		0
Number of NO contacts for auxiliary contacts		0
Number of CO contacts for auxiliary contacts		0
Main circuit:		
Number of NO contacts for main contacts		1
Number of NC contacts for main contacts		0
Operating current		
<ul> <li>rated value maximum</li> </ul>	А	50
• at AC-51 rated value	А	50
• minimum	mA	500
Operating voltage at AC		
• at 50 Hz rated value	V	48 600
• at 60 Hz rated value	V	48 600
Operating range relative to the operating voltage at		
AC		
● at 50 Hz	V	40 660
● at 60 Hz	V	40 660
Operating frequency rated value	Hz	50 60
Relative symmetrical tolerance of the operating	%	10
frequency		
Insulation voltage rated value	V	600
Rate of voltage rise at the thyristor for main contacts maximum permissible	V/µs	1 000
Blocking voltage at the thyristor for main contacts maximum permissible	V	1 600
Reverse current of the thyristor	mA	10
Derating temperature	°C	40
Power loss [W] total typical	W	66
Power loss [V•A] maximum	V·A	66
Surge current resistance rated value	А	600
l2t value maximum	A²∙s	1 800
Short-circuit protection, design of the fuse link		
Control circuit/ Control:		
Control supply voltage frequency		
• 1 rated value	Hz	50

• 2 rated value	Hz	60
Type of voltage of the control supply voltage		AC
Control supply voltage 1		
• at AC		
— at 50 Hz Initial rated value	V	110
— at 50 Hz Final rated value	V	230
— at 60 Hz Initial rated value	V	110
— at 60 Hz Final rated value	V	230
Control supply voltage		
• at AC		
<ul> <li>— at 50 Hz Full-scale value for signal&lt;0&gt; recognition</li> </ul>	V	40
— at 60 Hz Full-scale value for signal<0> recognition	V	40
Symmetrical line frequency tolerance	Hz	5
Relative symmetrical tolerance of the supply voltage frequency	%	10
Control current		
<ul> <li>at minimum control supply voltage</li> </ul>		
— at AC	mA	2
• at AC rated value	mA	15

Installation/ mounting/ dimensions:			
Mounting type		screw fixing	
Mounting type Side-by-side mounting		Yes	
Design of the thread of the screw for securing the equipment		M4	
Tightening torque of the screw for securing the equipment	N∙m	1.5	
Width	mm	22.5	
Height	mm	85	
Depth	mm	48	

Connections/Terminals:		
Type of electrical connection for main current circuit		screw-type terminals
Design of the thread of the connection screw for main contacts		M4
Tightening torque for main contacts with screw-type terminals	N∙m	2 2.5
Tightening torque [lbf·in] for main contacts with screw-type terminals	lbf∙in	7 10.3
Type of connectable conductor cross-sections		
<ul> <li>for main contacts</li> </ul>		
— solid		2x (1.5 2.5 mm²), 2x (2.5 6 mm²)
— finely stranded		

— with core end processing		2x (1 2.5 mm²), 2x (2.5 6 mm²), 1x 10 mm²
• at AWG conductors		
— for main contacts		2x (14 10)
— for auxiliary and control contacts		1x (AWG 20 12)
<ul> <li>for auxiliary and control contacts</li> </ul>		
— solid		1x (0.5 2.5 mm²), 2x (0.5 1.0 mm²)
— finely stranded		
— with core end processing		1x (0.5 2.5 mm²), 2x (0.5 1.0 mm²)
— without core end processing		1x (0.5 2.5 mm²), 2x (0.5 1.0 mm²)
Connectable conductor cross-section		
• for main contacts		
— single or multi-stranded	mm²	1.5 6
— finely stranded		
— with core end processing	mm²	1 10
<ul> <li>for auxiliary and control contacts</li> </ul>		
— solid	mm²	0.5 2.5
— finely stranded		
— with core end processing	mm²	0.5 2.5
<ul> <li>— without core end processing</li> </ul>	mm²	0.5 2.5
AWG number as coded connectable conductor cross		
section		
<ul> <li>for main contacts</li> </ul>		14 10
<ul> <li>for auxiliary and control contacts</li> </ul>		20 12
Type of electrical connection for auxiliary and control current circuit	_	screw-type terminals
Design of the thread of the connection screw of the auxiliary and control contacts	-	M3
Wire stripping length of the cable	_	
• for main contacts	mm	7
<ul> <li>for auxiliary and control contacts</li> </ul>	mm	7
Tightening torque for auxiliary and control contacts	N∙m	0.5 0.6
with screw-type terminals		
Tightening torque [lbf·in] for auxiliary and control	lbf∙in	4.5 5.3
contacts with screw-type terminals		
Certificates/approvals		

General Proc	luct Approval		EMC	Declaration of Conformity	Test Certificates
(SA)	<b>GAU</b> ® UR	EHC	C-Tick	EG-Konf.	Typprüfbescheinigu ng/Werkszeugnis

other		Railway	
Umweltbestätigung	Bestätigungen	Schwingen/Schocke	
		<u>n</u>	

#### Further information

Short-circuit protection, design of the fuse link https://www.automation.siemens.com/cd-static/material/info/3RF21\_eng.pdf

Information- and Downloadcenter (Catalogs, Brochures,...) http://www.siemens.com/industrial-controls/catalogs

Industry Mall (Online ordering system)

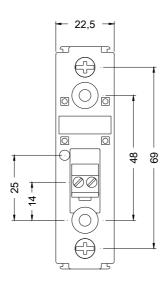
https://mall.industry.siemens.com/mall/en/en/Catalog/product?mlfb=3RF2150-1AA26

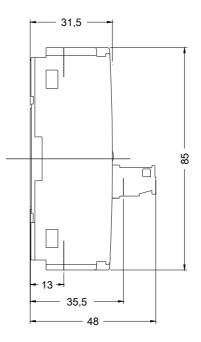
#### Cax online generator

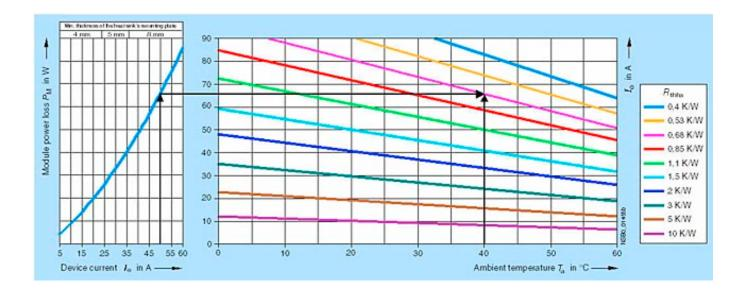
http://support.automation.siemens.com/WW/CAXorder/default.aspx?lang=en&mlfb=3RF2150-1AA26

Service&Support (Manuals, Certificates, Characteristics, FAQs,...) https://support.industry.siemens.com/cs/ww/en/ps/3RF2150-1AA26

Image database (product images, 2D dimension drawings, 3D models, device circuit diagrams, EPLAN macros, ...) http://www.automation.siemens.com/bilddb/cax\_de.aspx?mlfb=3RF2150-1AA26&lang=en







last modified:

