## **SIEMENS**

Data sheet 3RF21 30-1AA26

SEMICOND. RELAY 3RF2, 1-PHASE WIDTH 22.5MM, 30A 48-600V / 110-230VAC SCREW CONNECTION



General technical data:		
product brand name		SIRIUS
Product designation		solid-state relay
Product function		zero-point switching
Number of poles for main current circuit		1
Protection class IP		IP20
Product designation _1 of the accessories that can be ordered		terminal cover
Manufacturer article number _1 of the accessories that can be ordered		3RF2900-3PA88
Product designation _2 of the accessories that can be ordered		power regulator
Manufacturer article number _2 of the accessories that can be ordered		3RF2950-0HA36
Product designation _4 of the accessories that can be ordered		load monitoring
Manufacturer article number _4 of the accessories that can be ordered		3RF2950-0GA36
Ambient temperature		
<ul><li>during operation</li></ul>	°C	-25 +60

during storage	°C	-55 +80	
Installation altitude at height above sea level	m	1 000	
maximum			
Vibration resistance acc. to IEC 60068-2-6	_	2g	
Shock resistance acc. to IEC 60068-2-27		15g / 11 ms	
Equipment marking acc. to DIN 40719 extended		К	
according to IEC 204-2 acc. to IEC 750			
Equipment marking acc. to DIN EN 61346-2		Q	
Number of NC contacts for auxiliary contacts		0	
Number of NO contacts for auxiliary contacts		0	
Number of CO contacts for auxiliary contacts		0	
Main circuit:			
Number of NO contacts for main contacts		1	
Number of NC contacts for main contacts		0	
Operating current			
<ul> <li>rated value maximum</li> </ul>	Α	30	
• at AC-51 rated value	Α	30	
• minimum	mA	500	
Operating voltage at AC			
• at 50 Hz rated value	V	48 600	
• at 60 Hz rated value	V	48 600	
Operating range relative to the operating voltage at			
AC			
● at 50 Hz	V	40 660	
● at 60 Hz	V	40 660	
Operating frequency rated value	Hz	50 60	
Relative symmetrical tolerance of the operating	%	10	
frequency			
Insulation voltage rated value	V	600	
Rate of voltage rise at the thyristor for main contacts maximum permissible	V/µs	1 000	
Blocking voltage at the thyristor for main contacts	V	1 600	
maximum permissible			
Reverse current of the thyristor	mA	10	
Derating temperature	°C	40	
Power loss [W] total typical	W	44.2	
Power loss [V•A] maximum	V·A	44.2	
Surge current resistance rated value	Α	400	
I2t value maximum	A²-s	800	
Short-circuit protection, design of the fuse link			
Control circuit/ Control:			
Control supply voltage frequency			
• 1 rated value	Hz	50	

• 2 rated value	Hz	60
Type of voltage of the control supply voltage		AC
Control supply voltage 1		
• at AC		
— at 50 Hz Initial rated value	V	110
— at 50 Hz Final rated value	V	230
— at 60 Hz Initial rated value	V	110
— at 60 Hz Final rated value	V	230
Control supply voltage		
• at AC		
<ul><li>— at 50 Hz Full-scale value for signal&lt;0&gt; recognition</li></ul>	V	40
<ul><li>— at 60 Hz Full-scale value for signal&lt;0&gt; recognition</li></ul>	V	40
Symmetrical line frequency tolerance	Hz	5
Relative symmetrical tolerance of the supply voltage frequency	%	10
Control current		
<ul> <li>at minimum control supply voltage</li> </ul>		
— at AC	mA	2
• at AC rated value	mA	15

Installation/ mounting/ dimensions:		
Mounting type		screw fixing
Mounting type Side-by-side mounting		Yes
Design of the thread of the screw for securing the equipment		M4
Tightening torque of the screw for securing the equipment	N·m	1.5
Width	mm	22.5
Height	mm	85
Depth	mm	48

Connections/ Terminals:			
Type of electrical connection for main current circuit		screw-type terminals	
Design of the thread of the connection screw for main contacts		M4	
Tightening torque for main contacts with screw-type terminals	N·m	2 2.5	
Tightening torque [lbf·in] for main contacts with screw-type terminals	lbf∙in	7 10.3	
Type of connectable conductor cross-sections			
• for main contacts			
— solid		2x (1.5 2.5 mm²), 2x (2.5 6 mm²)	
— finely stranded			

with some and museus in a		2x (1 2.5 mm²), 2x (2.5 6 mm²), 1x 10 mm²
— with core end processing		2x (1 2.5             ), 2x (2.5 6
at AWG conductors		0 (44 40)
— for main contacts		2x (14 10)
<ul> <li>for auxiliary and control contacts</li> </ul>		1x (AWG 20 12)
<ul> <li>for auxiliary and control contacts</li> </ul>		
— solid		1x (0.5 2.5 mm²), 2x (0.5 1.0 mm²)
— finely stranded		
<ul> <li>— with core end processing</li> </ul>		1x (0.5 2.5 mm²), 2x (0.5 1.0 mm²)
<ul> <li>— without core end processing</li> </ul>		1x (0.5 2.5 mm²), 2x (0.5 1.0 mm²)
Connectable conductor cross-section		
• for main contacts		
<ul><li>— single or multi-stranded</li></ul>	mm²	1.5 6
— finely stranded		
<ul><li>— with core end processing</li></ul>	mm²	1 10
<ul> <li>for auxiliary and control contacts</li> </ul>		
— solid	mm²	0.5 2.5
— finely stranded		
<ul> <li>— with core end processing</li> </ul>	mm²	0.5 2.5
<ul> <li>— without core end processing</li> </ul>	mm²	0.5 2.5
AWG number as coded connectable conductor cross		
section		
• for main contacts		14 10
<ul> <li>for auxiliary and control contacts</li> </ul>		20 12
Type of electrical connection for auxiliary and control current circuit		screw-type terminals
Design of the thread of the connection screw of the auxiliary and control contacts		M3
Wire stripping length of the cable		
• for main contacts	mm	7
<ul> <li>for auxiliary and control contacts</li> </ul>	mm	7
Tightening torque for auxiliary and control contacts with screw-type terminals	N·m	0.5 0.6
Tightening torque [lbf-in] for auxiliary and control contacts with screw-type terminals	lbf∙in	4.5 5.3

## Certificates/ approvals:

General Product Approval	EMC	Declaration of	Test
		Conformity	Certificates











Typprüfbescheinigu ng/Werkszeugnis

other	Railway	

Umweltbestätigung Schwingen/Schocke

## Further information

Short-circuit protection, design of the fuse link

https://www.automation.siemens.com/cd-static/material/info/3RF21\_eng.pdf

Information- and Downloadcenter (Catalogs, Brochures,...)

http://www.siemens.com/industrial-controls/catalogs

Industry Mall (Online ordering system)

http://www.siemens.com/industrymall

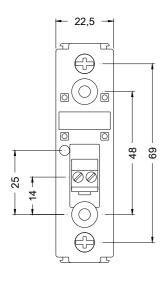
Cax online generator

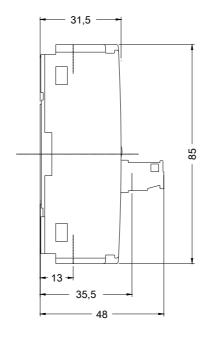
http://support.automation.siemens.com/WW/CAXorder/default.aspx?lang=en&mlfb=3RF21301AA26

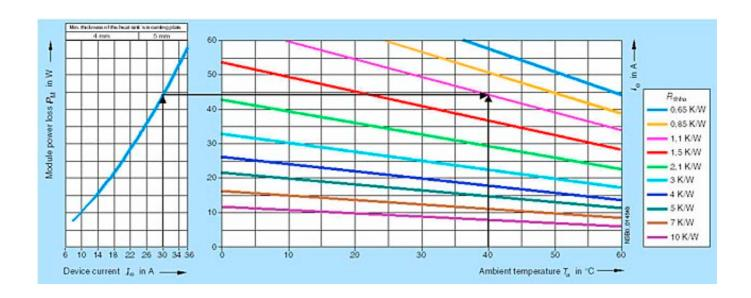
Service&Support (Manuals, Certificates, Characteristics, FAQs,...)

https://support.industry.siemens.com/cs/ww/en/ps/3RF21301AA26

Image database (product images, 2D dimension drawings, 3D models, device circuit diagrams, EPLAN macros, ...) <a href="http://www.automation.siemens.com/bilddb/cax\_de.aspx?mlfb=3RF21301AA26&lang=en">http://www.automation.siemens.com/bilddb/cax\_de.aspx?mlfb=3RF21301AA26&lang=en</a>







**last modified:** 23.11.2015