SIEMENS

Product data sheet 3RV2011-1JA20



CIRCUIT-BREAKER SZ S00, FOR MOTOR PROTECTION, CLASS 10, A-RELEASE 7...10A, N-RELEASE 130A, SPRING-L. CONNECTION, STANDARD SW. CAPACITY

General technical data:		
product brand name		SIRIUS
Product designation		3RV2 circuit breaker
Size of the circuit-breaker		S00
Size of contactor / can be combined / company-specific		S2
Number of poles / for main current circuit		3
Product function		
Short circuit protection		Yes
overload protection		Yes
Phase failure detection		Yes
System protection		Yes
motor protection		Yes
 motor protection with overload relay function 		No
starter protection		No
Transformer protection		No
Disconnector functionality		Yes
 Main switches with supply disconnect function and EM-STOP switches 		No
Design of the operating mechanism		selector switch
Product component		
Auxiliary switch		No

undervoltage release		No
Trip indicator		No
Product expansion		
Auxiliary switch		Yes
optional / motor drive		No
Insulation voltage / with degree of pollution 3 / Rated value	V	690
Surge voltage resistance / Rated value	kV	6
Protection class IP		
of the terminal		IP20
• on the front		IP20
Protection against electrical shock		finger-safe
Installation altitude / at height above sea level / maximum	m	2,000
Relative humidity		
during operation	%	10 95
Ambient temperature		
during transport	°C	-50 +80
during storage	°C	-50 +80
during operation	°C	-20 +60
Shock resistance / acc. to IEC 60068-2-27		25g / 11 ms
Usage category		
• acc. to IEC 60947-4-1		AC-3
Active power loss / total / typical	W	7

Main circuit:		
Operating current / Rated value	Α	10
Operating voltage / Rated value	V	690
Type of voltage / for main current circuit		AC/DC
Operating frequency		
Rated value	Hz	50 60
Operating current / at AC-3 / at 400 V / Rated value	Α	10

Protective and monitoring functions:		
Type of protection		Increased safety
Certificate of suitability / ATEX		Yes
Design of the overload circuit breaker		thermal
Adjustable response value current / of the current-dependent overload release	Α	7 10
Trip class		CLASS 10
Design of the short-circuit trip		magnetic

Response value current / of the instantaneous short-circuit release	Α	130
Operational short-circuit current breaking capacity (lcs) / with AC		
• at 240 V / Rated value	kA	100
• at 400 V / Rated value	kA	100
• at 500 V / Rated value	kA	42
• at 690 V / Rated value	kA	4
Maximum short-circuit current breaking capacity (Icu)		
• with AC / at 240 V / Rated value	kA	100
• with AC / at 400 V / Rated value	kA	100
• with AC / at 500 V / Rated value	kA	42
• with AC / at 690 V / Rated value	kA	6
Design of the fuse link / for IT network / for short-circuit protection of the main circuit		
• at 400 V		gL/gG 50 A
• at 500 V		gL/gG 40 A
• at 690 V		gL/gG 40 A
Breaking capacity short-circuit current (lcn)		
• with 1 current path / for DC / at 150 V / Rated value	kA	10
• with 2 current paths in series / for DC / at 300 V / Rated value	kA	10
\bullet with 3 current paths in series / for DC / at 450 V / Rated value	kA	10

Installation/ mounting/ dimensions:		
Mounting type		screw and snap-on mounting onto 35 mm standard mounting rail according to DIN EN 60715
mounting position		any
Depth	mm	96
Height	mm	106
Width	mm	45

Connections/ terminals:	
Arrangement of electrical connectors / for main current circuit	Top and bottom
Design of the electrical connection / for main current circuit	spring-loaded terminals
Type of connectable conductor cross-section	
for main contacts	
single or multi-stranded	2x (0,5 4 mm²)
• finely stranded	
 without core end processing 	2x (0.5 2.5 mm²)
 with core end processing 	2x (0.5 2.5 mm²)
• for AWG conductors / for main contacts	2x (20 12)

UL/CSA ratings:		
Operating voltage / acc. to UL 60947 / Rated value	V	600
Full-load current (FLA) / for three-phase AC motor		
• at 480 V / Rated value	Α	10
• at 600 V / Rated value	Α	10

Certificates/ approvals:

General Product Approval

Declaration of Conformity

Test Certificates









Special Test Certificate Type Test
Certificates/Test
Report

Shipping Approval













Shipping Approval





other

Confirmation



other

Environmental Confirmations

Further information:

Information- and Downloadcenter (Catalogs, Brochures,...)

http://www.siemens.com/industrial-controls/catalogs

Industry Mall (Online ordering system)

http://www.siemens.com/industrymall

Cax online generator

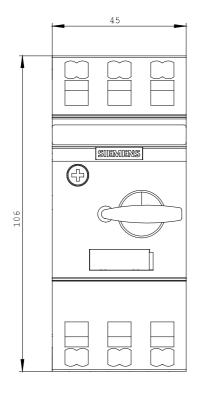
http://www.siemens.com/cax

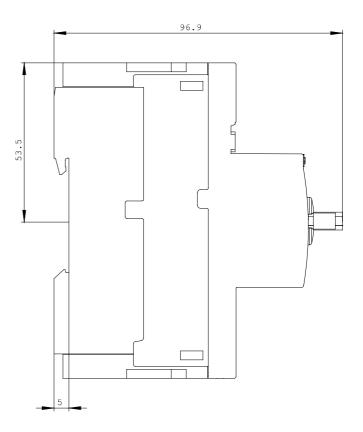
Service&Support (Manuals, Certificates, Characteristics, FAQs,...)

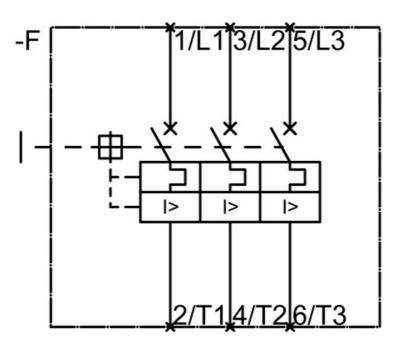
http://support.automation.siemens.com/WW/view/en/3RV2011-1JA20/all

 $Image\ database\ (product\ images,\ 2D\ dimension\ drawings,\ 3D\ models,\ device\ circuit\ diagrams,\ ...)$

 $\underline{\text{http://www.automation.siemens.com/bilddb/cax_en.aspx?mlfb=3RV2011-1JA20}$







last change: Dec 3, 2014