SIEMENS

Product data sheet 3LD2103-4VP51



MAIN SWITCH 6-POLE IU=25, P/AC-23A AT 400V=9,5KW 1NO+1NC, FRONT MOUNTING FOUR-HOLE MOUNTING ACTUATOR BLACK

Similar to image

General technical details:				
product brand name		SENTRON		
Design of the operating mechanism		rotary actuator, black		
Type from device		fixed mounting		
Protection class IP		IP65		
Number of poles		6		
Mounting type		front mounting		
• front mounting		Yes		
• rail mounting		No		
series installation		Yes		
Insulation voltage / rated value	V	690		
Continuous current / rated value	Α	25		
Product equipment / interlock		Yes		
Design of the electrical connection				
for auxiliary contact		connection terminals		
for main current circuit		connection terminals		
Type of the driving mechanism / motor drive		No		
Number of NC contacts / for auxiliary contacts		1		
Impulse voltage resistance / rated value	V	6,000		

Number of NO contacts / for auxiliary contacts		1
Number of changeover contacts / for auxiliary contacts		0
Operating current / at AC-21 / rated value	Α	25
Operating voltage		
 of the auxiliary contacts / for AC / maximum 	V	500
• at 50/60 Hz / for AC / rated value	V	690
Service power / at AC-3		
• at 400 V / rated value	kW	7.5
• at 690 V / rated value	kW	7.5
Short-time current resistance (lcw) / at 690 V / limited to 1 s / rated value	А	640
Depth	mm	92.5
Height	mm	84
Width	mm	67
Mechanical operating cycles as operating time / of the main contacts / typical		100,000
Active power loss / per conductor / typical	W	1.1
Design of the fuse link / for short-circuit protection of the auxiliary switch / required		fuse gL/gG: 10 A
Conductor cross section that can be connected		
• for main contacts		
single- or multi-stranded	mm²	1.5 16
• stranded	mm²	1.5 16
• stranded wire / with conductor end processing / maximum	mm²	10
for auxiliary contacts		
• finely stranded		
 with conductor end processing 	mm²	0.75 2.5
• single- or multi-stranded	mm²	0.75 4
• stranded	mm²	0.75 4
Type of the connectable conductor cross-section		
for auxiliary contacts / solid		50
 for main contacts / finely stranded / with conductor end processing 		10
for auxiliary contacts		
• finely stranded / with conductor end processing		2x (0.75 1.5 mm2), 1x 2.5 mm2
Ambient temperature / during operating	°C	25 55
Protection against electrical shock		finger-safe
Operating cycles / maximum	1/h	50
Acceptability for application		
• main switch		Yes
switch disconnector		Yes

maintenance/repair switch		Yes
safety cut-out switch		Yes
emergency stop switch		No
Product extension / optional		
• motor drive		No
voltage trigger		No
Mounting type		
• front mounting with central attachment		No
• front mounting with 4-hole attachment		Yes
Operating frequency		
• initial value	Hz	50
• final value	Hz	60
Design of the fuse link / for short-circuit protection of the main circuit / necessary		fuse gL/gG: 25 A
Service power / at AC-23 A		
• at 400 V / rated value	kW	9.5
• at 690 V / rated value	kW	9.5
Insulation voltage / of the auxiliary switch / rated value	V	500
Continuous current / of the auxiliary contact / rated value	Α	10
Item designation		
according to DIN EN 61346-2		S

Certificates/approvals:

General Product Approval







other



Test Certificates

Special Test Certificate

Shipping Approval



GL





Declaration of

Conformity

Environmental Confirmations

Further information:

Information- and Downloadcenter (Catalogs, Brochures,...)

http://www.siemens.com/lowvoltage/catalogs

Industry Mall (Online ordering system)

 $\underline{\text{https://eb.automation.siemens.com/mall/en/WW/Catalog/Product/3LD2103-4VP51}}$

 ${\bf Service \& Support \ (Manuals, \ Certificates, \ Characteristics, \ FAQs, ...)}$

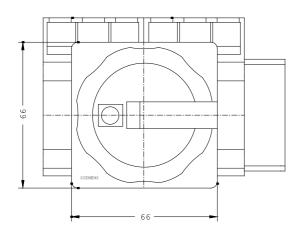
http://support.automation.siemens.com/WW/view/en/3LD2103-4VP51/all

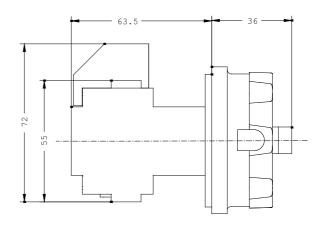
Image database (product images, 2D dimension drawings, 3D models, device circuit diagrams, ...)

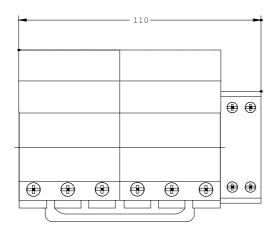
 $\underline{\text{http://www.automation.siemens.com/bilddb/cax_en.aspx?mlfb=3LD2103-4VP51}$

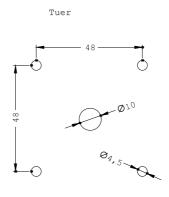
CAx-Online-Generator

http://www.siemens.com/cax









Bohrbild

last change:

Sep 15, 2014