SIEMENS

Data sheet 3RT2028-1AL20



power contactor, AC-3e/AC-3, 38 A, 18.5 kW / 400 V, 3-pole, 230 V AC, 50/60 Hz, auxiliary contacts: 1 NO + 1 NC, screw terminal, size: S0

product brand name	SIRIUS
product designation	Power contactor
product type designation	3RT2
General technical data	
size of contactor	S0
product extension	
 function module for communication 	No
auxiliary switch	Yes
power loss [W] for rated value of the current	
 at AC in hot operating state 	9.6 W
 at AC in hot operating state per pole 	3.2 W
 without load current share typical 	2.7 W
insulation voltage	
 of main circuit with degree of pollution 3 rated value 	690 V
 of auxiliary circuit with degree of pollution 3 rated value 	690 V
surge voltage resistance	
 of main circuit rated value 	6 kV
 of auxiliary circuit rated value 	6 kV
maximum permissible voltage for protective separation between coil and main contacts according to EN 60947-1	400 V
shock resistance at rectangular impulse	
• at AC	8,3g / 5 ms, 5,3g / 10 ms
shock resistance with sine pulse	
• at AC	13,5g / 5 ms, 8,3g / 10 ms
mechanical service life (operating cycles)	
 of contactor typical 	10 000 000
 of the contactor with added electronically optimized auxiliary switch block typical 	5 000 000
 of the contactor with added auxiliary switch block typical 	10 000 000
reference code according to IEC 81346-2	Q
Substance Prohibitance (Date)	10/01/2009
Ambient conditions	
installation altitude at height above sea level maximum	2 000 m
ambient temperature	
during operation	-25 +60 °C
during storage	-55 +80 °C
relative humidity minimum	10 %
relative humidity at 55 °C according to IEC 60068-2-30 maximum	95 %
Environmental footprint	
Environmental Product Declaration(EPD)	Yes

Global Warming Potential [CO2 eq] total	74.2 kg
Global Warming Potential [CO2 eq] during manufacturing	1.9 kg
Global Warming Potential [CO2 eq] during operation	72.4 kg
Global Warming Potential [CO2 eq] after end of life	-0.117 kg
Main circuit	
number of poles for main current circuit	3
number of NO contacts for main contacts	3
operating voltage	
at AC-3 rated value maximum	690 V
at AC-3e rated value maximum	690 V
operational current	
 at AC-1 at 400 V at ambient temperature 40 °C rated value 	50 A
• at AC-1	
— up to 690 V at ambient temperature 40 °C rated	50 A
value	30 A
— up to 690 V at ambient temperature 60 °C rated	42 A
value	
• at AC-3	
— at 400 V rated value	38 A
— at 500 V rated value	32 A
— at 690 V rated value	21 A
• at AC-3e	
— at 400 V rated value	38 A
— at 500 V rated value	32 A
— at 690 V rated value	21 A
• at AC-4 at 400 V rated value	22 A
at AC-5a up to 690 V rated value	44 A
at AC-5b up to 400 V rated value	31.5 A
• at AC-6a	
— up to 230 V for current peak value n=20 rated value	30.8 A
— up to 400 V for current peak value n=20 rated value	30.8 A
— up to 500 V for current peak value n=20 rated value	30.8 A
— up to 690 V for current peak value n=20 rated value	21 A
• at AC-6a	20.5.4
— up to 230 V for current peak value n=30 rated value	20.5 A
 up to 400 V for current peak value n=30 rated value up to 500 V for current peak value n=30 rated value 	20.5 A 21.4 A
— up to 690 V for current peak value n=30 rated value	21 A
minimum cross-section in main circuit at maximum AC-1 rated	10 mm²
value	
operational current for approx. 200000 operating cycles at	
AC-4	10 A
at 400 V rated value at 600 V rated value	12 A
at 690 V rated value	12 A
operational current • at 1 current path at DC-1	
— at 24 V rated value	35 A
— at 60 V rated value	20 A
— at 110 V rated value	4.5 A
— at 220 V rated value	1 A
— at 440 V rated value	0.4 A
— at 600 V rated value	0.25 A
with 2 current paths in series at DC-1	
— at 24 V rated value	35 A
— at 60 V rated value	35 A
— at 110 V rated value	35 A
— at 220 V rated value	5 A
— at 440 V rated value	1A
— at 600 V rated value	0.8 A
with 3 current paths in series at DC-1	

	— at 60 V rated value	35 A
	— at 110 V rated value	35 A
	— at 220 V rated value	35 A
- at 1 current path at DC-3 at DC-5 - at 24 V rated value - at 60	— at 440 V rated value	2.9 A
	— at 600 V rated value	1.4 A
	• at 1 current path at DC-3 at DC-5	
	— at 24 V rated value	20 A
	— at 60 V rated value	5 A
	— at 220 V rated value	1 A
- with 2 current paths in series at DC-3 at DC-5 - at 24 V rated value - at 10 V rated value - at 110 V rated value - at 220 V rated value - at 220 V rated value - at 440 V rated value - at 440 V rated value - at 600 V rated value - at 440 V rated value - at 600 V rated value - at 400 V rated value - at 600 V rated value - at 400 V rated value - at 400 V rated value - at 600 V rated val	— at 440 V rated value	0.09 A
	— at 600 V rated value	0.06 A
	 with 2 current paths in series at DC-3 at DC-5 	
	— at 24 V rated value	35 A
	— at 60 V rated value	35 A
	— at 110 V rated value	15 A
with 3 current paths in series at DC-3 at DC-5	— at 220 V rated value	3 A
with 3 current paths in series at DC-3 at DC-5	— at 440 V rated value	0.27 A
at 24 V rated value	— at 600 V rated value	0.16 A
at 24 V rated value	• with 3 current paths in series at DC-3 at DC-5	
at 110 V rated value at 220 V rated value at 440 V rated value at 440 V rated value at 600 V rated value at 400 V rated value at 400 V rated value at 690 V rated value at	-	35 A
at 110 V rated value at 220 V rated value at 440 V rated value at 440 V rated value at 600 V rated value at 400 V rated value at 400 V rated value at 690 V rated value at	— at 60 V rated value	35 A
- at 440 V rated value	— at 110 V rated value	35 A
- at 440 V rated value		
operating power at AC-3 — at 230 V rated value — at 600 V rated value — at 500 V rated value — at 600 V rated value — at 500 V rated value — at 500 V rated value — at 500 V rated value — at 600 V ror current peak value n=20 rated value — at 600 V for current peak value n=20 rated value — at 600 V for current peak value n=20 rated value — at 600 V for current peak value n=20 rated value — at 600 V for current peak value n=30 rated value — at 000 V for current peak value n=30 rated value — at 000 V for current peak value n=30 rated value — at 000 V for current peak value n=30 rated value — at 000 V for current peak value n=30 rated value — at 000 V for current peak value n=30 rated value — at 000 V for current peak value n=30 rated value — at 000 V for current peak value n=30 rated value — at 000 V for current peak value n=30 rated value — at 000 V for current peak value n=30 rated value — at 000 V for current peak value n=30 rated value — at 000 V for current peak value n=30 rated value — at 000 V for current peak value n=30 rated value — at 000 V for current peak value n=30 rated value — at 000 V for current peak value n=30 rated value — at 000 V for current peak value n=30 rated value — at 000 V for current peak value n=30 rated value — at 000 V for current peak value n=30 rated value — at 000 V for current p	— at 440 V rated value	0.6 A
operating power at AC-3 — at 230 V rated value — at 600 V rated value — at 500 V rated value — at 600 V rated value — at 500 V rated value — at 500 V rated value — at 500 V rated value — at 600 V ror current peak value n=20 rated value — at 600 V for current peak value n=20 rated value — at 600 V for current peak value n=20 rated value — at 600 V for current peak value n=20 rated value — at 600 V for current peak value n=30 rated value — at 000 V for current peak value n=30 rated value — at 000 V for current peak value n=30 rated value — at 000 V for current peak value n=30 rated value — at 000 V for current peak value n=30 rated value — at 000 V for current peak value n=30 rated value — at 000 V for current peak value n=30 rated value — at 000 V for current peak value n=30 rated value — at 000 V for current peak value n=30 rated value — at 000 V for current peak value n=30 rated value — at 000 V for current peak value n=30 rated value — at 000 V for current peak value n=30 rated value — at 000 V for current peak value n=30 rated value — at 000 V for current peak value n=30 rated value — at 000 V for current peak value n=30 rated value — at 000 V for current peak value n=30 rated value — at 000 V for current peak value n=30 rated value — at 000 V for current peak value n=30 rated value — at 000 V for current p		
- at 230 V rated value - at 400 V rated value - at 690 V rated value - at 230 V rated value - at 400 V rated value - at 400 V rated value - at 690 V rated value	operating power	
- at 400 V rated value - at 500 V rated value - at 600 V rated value - at 400 V rated value - at 600 V rated value	• at AC-3	
- at 500 V rated value - at 400 V rated value at AC-3e - at 230 V rated value - at 400 V rated value - at 500 V rated value - at 690 V r	— at 230 V rated value	11 kW
- at 690 V rated value • at AC-3e - at 230 V rated value - at 400 V rated value - at 500 V rated value - at 690 V rated value • at 400 V rated value • at 400 V rated value • at 690 V rated value • up to 230 V for current peak value n=20 rated value • up to 500 V for current peak value n=20 rated value • up to 500 V for current peak value n=20 rated value • up to 690 V for current peak value n=20 rated value • up to 500 V for current peak value n=20 rated value • up to 500 V for current peak value n=20 rated value • up to 500 V for current peak value n=30 rated	— at 400 V rated value	18.5 kW
at AC-3e — at 230 V rated value — at 400 V rated value — at 500 V rated value — at 690 V rated value — at 6 kW — at 690 V rated value — at 6 kW — at 690 V rated value — at 6 kW — at 6 kW — at 690 V rated value — at 6 kW — at	— at 500 V rated value	18.5 kW
- at 230 V rated value - at 400 V rated value - at 500 V rated value - at 690 V rated value - up to 230 V for current peak value n=20 rated value - up to 500 V for current peak value n=20 rated value - up to 690 V for current peak value n=20 rated value - up to 500 V for current peak value n=20 rated value - up to 400 V for current peak value n=30 rated value - up to 500 V for current peak value n=30 rated value - up to 500 V for current peak value n=30 rated value - up to 500 V for current peak value n=30 rated value - up to 500 V for current peak value n=30 rated value - up to 500 V for current peak value n=30 rated value - up to 690 V for current peak value n=30 rated value - up to 500 V for current peak value n=30 rated value - up to 690 V for current peak value n=30 rated value - up to 690 V for current peak value n=30 rated value - up to 690 V for current peak value n=30 rated value - up to 690 V for current peak value n=30 rated value - up to 690 V for current peak value n=30 rated value - up to 690 V for current peak value n=30 rated value - up to 690 V for current peak value n=30 rated value - up to 690 V for current peak value n=30 rated value - up to 690 V for current peak value n=30 rated value - up to 690 V for current peak value n=30 rated value - up to 690 V for current peak value n=30 rated value - up to 690 V for current peak value n=30 rated value - up to 690 V for current peak value n=30 rated value - up to 690 V for current peak value n=30 rated value - up to 690 V for current peak value n=30 rated value - up to 690 V for current peak value n=30 rated value - up to 690 V for current peak value n=30 rated value - up to 690 V for current peak value n=30 rated value - up to 690	— at 690 V rated value	18.5 kW
- at 400 V rated value - at 500 V rated value - at 690 V rated value - operating apparent power at AC-6a - up to 230 V for current peak value n=20 rated value - up to 500 V for current peak value n=20 rated value - up to 500 V for current peak value n=20 rated value - up to 690 V for current peak value n=20 rated value - up to 690 V for current peak value n=20 rated value - up to 690 V for current peak value n=30 rated value - up to 690 V	• at AC-3e	
- at 500 V rated value - at 690 V rated value operating power for approx. 200000 operating cycles at AC- 4 • at 400 V rated value • at 690 V rated value • up to 230 V for current peak value n=20 rated value • up to 400 V for current peak value n=20 rated value • up to 500 V for current peak value n=20 rated value • up to 690 V for current peak value n=20 rated value • up to 690 V for current peak value n=20 rated value • up to 400 V for current peak value n=30 rated value • up to 400 V for current peak value n=30 rated value • up to 500 V for current peak value n=30 rated value • up to 690 V for current peak value n=30 rated value • up to 690 V for current peak value n=30 rated value • up to 690 V for current peak value n=30 rated value • up to 690 V for current peak value n=30 rated value • up to 690 V for current peak value n=30 rated value • up to 690 V for current peak value n=30 rated value • limited to 1 s switching at zero current maximum • limited to 10 s switching at zero current maximum • limited to 3 s switching at zero current maximum • limited to 30 s switching at zero current maximum • limited to 30 s switching at zero current maximum • limited to 30 s switching at zero current maximum • limited to 30 s switching at zero current maximum • limited to 30 s switching at zero current maximum • limited to 30 s switching at zero current maximum • limited to 60 s switching at zero current maximum • limited to 30 s switching at zero current maximum • limited to 60 s switching at zero current maximum • limited to 60 s switching at zero current maximum • limited to 60 s switching at zero current maximum • limited to 60 s switching at zero current maximum • limited to 60 s switching at zero current maximum • limited to 60 s switching at zero current maximum • limited to 60 s switching at zero current maximum • limited to 60 s switching at zero current maximum • limited to 60 s switching at zero current maximum	— at 230 V rated value	11 kW
- at 690 V rated value operating power for approx. 200000 operating cycles at AC-4 • at 400 V rated value • at 690 V rated value • at 690 V rated value • up to 230 V for current peak value n=20 rated value • up to 400 V for current peak value n=20 rated value • up to 500 V for current peak value n=20 rated value • up to 500 V for current peak value n=20 rated value • up to 230 V for current peak value n=20 rated value • up to 500 V for current peak value n=20 rated value • up to 230 V for current peak value n=20 rated value operating apparent power at AC-6a • up to 230 V for current peak value n=30 rated value • up to 400 V for current peak value n=30 rated value • up to 500 V for current peak value n=30 rated value • up to 500 V for current peak value n=30 rated value • up to 690 V for current peak value n=30 rated value • up to 500 V for current peak value n=30 rated value • up to 690 V for current peak value n=30 rated value • up to 500 V for current peak value n=30 rated value • limited to 1 s switching at zero current maximum • limited to 10 s switching at zero current maximum • limited to 10 s switching at zero current maximum • limited to 60 s switching at zero current maximum • limited to 60 s switching at zero current maximum • limited to 60 s switching at zero current maximum • limited to 60 s switching at zero current maximum • limited to 60 s switching at zero current maximum • limited to 60 s switching at zero current maximum • limited to 60 s switching at zero current maximum • limited to 60 s switching at zero current maximum • limited to 60 s switching at zero current maximum • limited to 60 s switching at zero current maximum • limited to 60 s switching at zero current maximum • limited to 60 s switching at zero current maximum • limited to 60 s switching at zero current maximum • limited to 60 s switching at zero current maximum • limited to 60 s switching at zero current maximum • limited to 60 s switching at zero current maximum	— at 400 V rated value	18.5 kW
operating power for approx. 200000 operating cycles at AC-4 • at 400 V rated value • at 690 V rated value • up to 230 V for current peak value n=20 rated value • up to 400 V for current peak value n=20 rated value • up to 500 V for current peak value n=20 rated value • up to 690 V for current peak value n=20 rated value • up to 690 V for current peak value n=20 rated value • up to 230 V for current peak value n=20 rated value • up to 290 V for current peak value n=20 rated value • up to 290 V for current peak value n=30 rated value • up to 200 V for current peak value n=30 rated value • up to 400 V for current peak value n=30 rated value • up to 500 V for current peak value n=30 rated value • up to 500 V for current peak value n=30 rated value • up to 690 V for current peak value n=30 rated value • up to 500 V for current peak value n=30 rated value • up to 500 V for current peak value n=30 rated value • up to 690 V for current peak value n=30 rated value • limited to 1 s switching at zero current maximum • limited to 10 s switching at zero current maximum • limited to 10 s switching at zero current maximum • limited to 10 s switching at zero current maximum • limited to 60 s switching at zero current maximum • limited to 60 s switching at zero current maximum • limited to 60 s switching at zero current maximum • limited to 60 s switching at zero current maximum • limited to 60 s switching at zero current maximum • limited to 60 s switching at zero current maximum • limited to 60 s switching at zero current maximum • limited to 60 s switching at zero current maximum • limited to 60 s switching at zero current maximum • limited to 60 s switching at zero current maximum • limited to 60 s switching at zero current maximum • limited to 60 s switching at zero current maximum • limited to 60 s switching at zero current maximum • limited to 60 s switching at zero current maximum • limited to 60 s switching at zero current maximum • limited to 60 s switching at zero current maximum	— at 500 V rated value	18.5 kW
at 400 V rated value at 690 V rated value operating apparent power at AC-6a up to 230 V for current peak value n=20 rated value up to 400 V for current peak value n=20 rated value up to 500 V for current peak value n=20 rated value up to 690 V for current peak value n=20 rated value operating apparent power at AC-6a up to 230 V for current peak value n=20 rated value 25 kVA operating apparent power at AC-6a up to 230 V for current peak value n=30 rated value up to 690 V for current peak value n=30 rated value up to 500 V for current peak value n=30 rated value up to 500 V for current peak value n=30 rated value up to 690 V for current peak value n=30 rated value short-time withstand current in cold operating state up to 40 °C ilimited to 1 s switching at zero current maximum ilimited to 5 s switching at zero current maximum ilimited to 10 s switching at zero current maximum ilimited to 30 s switching at zero current maximum ilimited to 30 s switching at zero current maximum ilimited to 30 s switching at zero current maximum ilimited to 60 s switching at ze	— at 690 V rated value	18.5 kW
at 400 V rated value at 690 V rated value operating apparent power at AC-6a up to 230 V for current peak value n=20 rated value up to 500 V for current peak value n=20 rated value up to 690 V for current peak value n=20 rated value up to 500 V for current peak value n=20 rated value up to 690 V for current peak value n=20 rated value 25 kVA operating apparent power at AC-6a up to 230 V for current peak value n=30 rated value up to 500 V for current peak value n=30 rated value up to 500 V for current peak value n=30 rated value up to 500 V for current peak value n=30 rated value up to 500 V for current peak value n=30 rated value up to 690 V for current peak value n=30 rated value up to 500 V for current peak value n=30 rated value up to 690 V for current peak value n=30 rated value up to 690 V for current peak value n=30 rated value up to 690 V for current peak value n=30 rated value up to 690 V for current peak value n=30 rated value up to 690 V for current peak value n=30 rated value up to 690 V for current in cold operating state up to up to 690 V for current in cold operating state up to up to 690 V for current in cold operating state up to up to 690 V for current in cold operating state up to up to 500 V for current in cold operating state up to up to 690 V for current in cold operating state up to up to 690 V for current in cold operating state up to up to 500 V for current in cold operating state up to up to 500 V for current in cold operating state up to up to 500 V for current in cold operating state up to up to 500 V for current in cold operating state up to up to 500 V for current in cold operating state up to up to 500 V for current in cold operating state up to up to 500 V for current in cold operating state up to up to 500 V for current in cold operating state up to up to 500 V for current in cold operating state up to up to 500 V for current in cold operating state up to up to 500 V for current in cold operating state up to up to 500 V for current in cold operating state up to up to 500 V for	operating power for approx. 200000 operating cycles at AC-	
• at 690 V rated value operating apparent power at AC-6a • up to 230 V for current peak value n=20 rated value • up to 400 V for current peak value n=20 rated value • up to 500 V for current peak value n=20 rated value • up to 690 V for current peak value n=20 rated value • up to 400 V for current peak value n=20 rated value • up to 230 V for current peak value n=30 rated value • up to 400 V for current peak value n=30 rated value • up to 500 V for current peak value n=30 rated value • up to 500 V for current peak value n=30 rated value • up to 500 V for current peak value n=30 rated value • up to 500 V for current peak value n=30 rated value • up to 690 V for current peak value n=30 rated value • up to 690 V for current peak value n=30 rated value • up to 690 V for current peak value n=30 rated value • limited to 1 s switching at zero current maximum • limited to 1 s switching at zero current maximum • limited to 10 s switching at zero current maximum • limited to 30 s switching at zero current maximum • limited to 60 s switching at zero current maximum • limited to 60 s switching at zero current maximum • limited to 60 s switching at zero current maximum • limited to 60 s switching at zero current maximum • limited to 60 s switching at zero current maximum • limited to 60 s switching at zero current maximum • limited to 60 s switching at zero current maximum • limited to 60 s switching at zero current maximum • limited to 60 s switching at zero current maximum • limited to 60 s switching at zero current maximum • limited to 60 s switching at zero current maximum • limited to 60 s switching at zero current maximum • limited to 60 s switching at zero current maximum • limited to 60 s switching at zero current maximum • limited to 60 s switching at zero current maximum	4	
operating apparent power at AC-6a • up to 230 V for current peak value n=20 rated value • up to 400 V for current peak value n=20 rated value • up to 500 V for current peak value n=20 rated value • up to 690 V for current peak value n=20 rated value • up to 230 V for current peak value n=30 rated value • up to 230 V for current peak value n=30 rated value • up to 400 V for current peak value n=30 rated value • up to 500 V for current peak value n=30 rated value • up to 690 V for current peak value n=30 rated value • up to 500 V for current peak value n=30 rated value • up to 690 V for current peak value n=30 rated value • up to 690 V for current peak value n=30 rated value • up to 690 V for current peak value n=30 rated value • limited to 1 s switching at zero current maximum • limited to 1 s switching at zero current maximum • limited to 10 s switching at zero current maximum • limited to 10 s switching at zero current maximum • limited to 30 s switching at zero current maximum • limited to 60 s switching at zero current maximum • limited to 60 s switching at zero current maximum • limited to 60 s switching at zero current maximum • limited to 60 s switching at zero current maximum • limited to 60 s switching at zero current maximum • limited to 60 s switching at zero current maximum • limited to 60 s switching at zero current maximum • limited to 60 s switching at zero current maximum • limited to 60 s switching at zero current maximum • limited to 60 s switching at zero current maximum • limited to 60 s switching at zero current maximum • limited to 60 s switching at zero current maximum • limited to 60 s switching at zero current maximum • limited to 60 s switching at zero current maximum • limited to 60 s switching at zero current maximum	• at 400 V rated value	6 kW
up to 230 V for current peak value n=20 rated value up to 400 V for current peak value n=20 rated value up to 500 V for current peak value n=20 rated value up to 690 V for current peak value n=20 rated value value to 530 V for current peak value n=30 rated value value to 230 V for current peak value n=30 rated value value to 400 V for current peak value n=30 rated value value to 500 V for current peak value n=30 rated value value to 500 V for current peak value n=30 rated value value to 690 V for current peak value n=30 rated value value to 690 V for current peak value n=30 rated value value to 500 V for current peak value n=30 rated value value to 590 V for current peak value n=30 rated value value to 590 V for current peak value n=30 rated value value to 590 V for current peak value n=30 rated value value to 690 V for current peak value n=30 rated value value to 690 V for current peak value n=30 rated value value to 690 V for current peak value n=30 rated value value to 690 V for current peak value n=30 rated value value to 690 V for current peak value n=30 rated value value to 690 V for current peak value n=30 rated value value to 690 V for current peak value n=30 rated value value to 690 V for current in cold operating state up to 400 °C value minimum cross-section acc. to AC-1 rated value value to 690 V for current maximum value to 690 V for current peak value n=30 rated value value to 690 V for current maximum value to 690 V for current peak value n=30 rated value value to 690 V for current maximum value	at 690 V rated value	10.3 kW
 up to 400 V for current peak value n=20 rated value up to 500 V for current peak value n=20 rated value up to 690 V for current peak value n=20 rated value up to 230 V for current peak value n=30 rated value up to 400 V for current peak value n=30 rated value up to 500 V for current peak value n=30 rated value up to 500 V for current peak value n=30 rated value up to 690 V for current peak value n=30 rated value up to 690 V for current peak value n=30 rated value short-time withstand current in cold operating state up to 40 °C limited to 1 s switching at zero current maximum limited to 5 s switching at zero current maximum limited to 10 s switching at zero current maximum limited to 30 s switching at zero current maximum limited to 60 s switching at zero current maximum limited to 60 s switching at zero current maximum limited to 60 s switching at zero current maximum limited to 60 s switching at zero current maximum limited to 60 s switching at zero current maximum limited to 60 s switching at zero current maximum limited to 60 s switching at zero current maximum limited to 60 s switching at zero current maximum limited to 60 s switching at zero current maximum limited to 60 s switching at zero current maximum limited to 60 s switching at zero current maximum limited to 60 s switching frequency at AC 5 000 1/h 	operating apparent power at AC-6a	
• up to 500 V for current peak value n=20 rated value • up to 690 V for current peak value n=20 rated value • up to 230 V for current peak value n=30 rated value • up to 400 V for current peak value n=30 rated value • up to 500 V for current peak value n=30 rated value • up to 690 V for current peak value n=30 rated value • up to 690 V for current peak value n=30 rated value • up to 690 V for current peak value n=30 rated value • up to 690 V for current peak value n=30 rated value • limited to 1 s switching at zero current maximum • limited to 5 s switching at zero current maximum • limited to 10 s switching at zero current maximum • limited to 30 s switching at zero current maximum • limited to 60 s switching at zero current maximum • limited	• up to 230 V for current peak value n=20 rated value	
• up to 690 V for current peak value n=20 rated value operating apparent power at AC-6a • up to 230 V for current peak value n=30 rated value • up to 400 V for current peak value n=30 rated value • up to 500 V for current peak value n=30 rated value • up to 690 V for current peak value n=30 rated value • up to 690 V for current peak value n=30 rated value • up to 690 V for current peak value n=30 rated value • limited to 1 s switching at zero current maximum • limited to 1 s switching at zero current maximum • limited to 5 s switching at zero current maximum • limited to 10 s switching at zero current maximum • limited to 30 s switching at zero current maximum • limited to 60 s switching at zero current maximum • limited to 60 s switching at zero current maximum • limited to 60 s switching at zero current maximum • limited to 60 s switching at zero current maximum • limited to 60 s switching at zero current maximum • limited to 60 s switching at zero current maximum • limited to 60 s switching at zero current maximum • limited to 60 s switching at zero current maximum • limited to 60 s switching at zero current maximum • limited to 60 s switching at zero current maximum • limited to 60 s switching at zero current maximum • limited to 60 s switching at zero current maximum • limited to 60 s switching at zero current maximum • limited to 60 s switching at zero current maximum • limited to 60 s switching frequency • at AC • Sooo 1/h	 up to 400 V for current peak value n=20 rated value 	
operating apparent power at AC-6a • up to 230 V for current peak value n=30 rated value • up to 400 V for current peak value n=30 rated value • up to 500 V for current peak value n=30 rated value • up to 690 V for current peak value n=30 rated value • up to 690 V for current peak value n=30 rated value 55 kVA short-time withstand current in cold operating state up to 40 °C • limited to 1 s switching at zero current maximum • limited to 5 s switching at zero current maximum • limited to 10 s switching at zero current maximum • limited to 10 s switching at zero current maximum • limited to 30 s switching at zero current maximum • limited to 30 s switching at zero current maximum • limited to 60 s switching at zero current maximum 109 A; Use minimum cross-section acc. to AC-1 rated value • limited to 60 s switching at zero current maximum 109 A; Use minimum cross-section acc. to AC-1 rated value • limited to 60 s switching at zero current maximum 109 A; Use minimum cross-section acc. to AC-1 rated value • limited to 60 s switching at zero current maximum 109 A; Use minimum cross-section acc. to AC-1 rated value • limited to 60 s switching at zero current maximum 109 A; Use minimum cross-section acc. to AC-1 rated value • limited to 60 s switching at zero current maximum 109 A; Use minimum cross-section acc. to AC-1 rated value	 up to 500 V for current peak value n=20 rated value 	
up to 230 V for current peak value n=30 rated value up to 400 V for current peak value n=30 rated value up to 500 V for current peak value n=30 rated value up to 690 V for current peak value n=30 rated value up to 690 V for current peak value n=30 rated value value n=30 rated value 18.5 kVA short-time withstand current in cold operating state up to 40 °C Ilimited to 1 s switching at zero current maximum Ilimited to 5 s switching at zero current maximum Ilimited to 10 s switching at zero current maximum Ilimited to 30 s switching at zero current maximum Ilimited to 60 s switching at zero current maximum Ilimited to 60 s switching at zero current maximum Ilimited to 60 s switching at zero current maximum Ilimited to 60 s switching at zero current maximum Ino-load switching frequency at AC Sooo 1/h Indicated value negative value Ino-load switching frequency		25 kVA
 up to 400 V for current peak value n=30 rated value up to 500 V for current peak value n=30 rated value up to 690 V for current peak value n=30 rated value short-time withstand current in cold operating state up to 40 °C limited to 1 s switching at zero current maximum limited to 5 s switching at zero current maximum limited to 10 s switching at zero current maximum limited to 30 s switching at zero current maximum limited to 60 s switching at zero current maximum limited to 60 s switching at zero current maximum limited to 60 s switching at zero current maximum limited to 60 s switching at zero current maximum limited to 60 s switching at zero current maximum limited to 60 s switching at zero current maximum limited to 60 s switching at zero current maximum limited to 60 s switching at zero current maximum limited to 60 s switching at zero current maximum limited to 60 s switching at zero current maximum limited to 60 s switching at zero current maximum limited to 60 s switching at zero current maximum limited to 60 s switching at zero current maximum limited to 60 s switching at zero current maximum limited to 60 s switching at zero current maximum limited to 60 s switching at zero current maximum limited to 60 s switching at zero current maximum limited to 60 s switching at zero current maximum limited to 60 s switching at zero current maximum limited to 60 s switching at zero current maximum limited to 60 s switching at zero current maximum limited to 60 s switching at zero current maximum limited to 60 s switching at zero current maximum limited to 60 s switching at zero current maximum limited to 60 s switching at zero current maximum limited to 60 s switching at zero current maximum limited to 6	operating apparent power at AC-6a	
 up to 500 V for current peak value n=30 rated value up to 690 V for current peak value n=30 rated value short-time withstand current in cold operating state up to 40 °C limited to 1 s switching at zero current maximum limited to 5 s switching at zero current maximum limited to 10 s switching at zero current maximum limited to 30 s switching at zero current maximum limited to 30 s switching at zero current maximum limited to 60 s switching at zero current maximum limited to 60 s switching at zero current maximum limited to 60 s switching frequency at AC at AC 5 000 1/h 	• up to 230 V for current peak value n=30 rated value	
 up to 690 V for current peak value n=30 rated value short-time withstand current in cold operating state up to 40 °C limited to 1 s switching at zero current maximum limited to 5 s switching at zero current maximum limited to 10 s switching at zero current maximum limited to 30 s switching at zero current maximum limited to 30 s switching at zero current maximum limited to 60 s switching at zero current maximum limited to 60 s switching frequency at AC at AC 5 000 1/h 	• up to 400 V for current peak value n=30 rated value	14.2 kVA
short-time withstand current in cold operating state up to 40 °C • limited to 1 s switching at zero current maximum • limited to 5 s switching at zero current maximum • limited to 10 s switching at zero current maximum • limited to 10 s switching at zero current maximum • limited to 30 s switching at zero current maximum • limited to 60 s switching at zero current maximum • limited to 60 s switching at zero current maximum 199 A; Use minimum cross-section acc. to AC-1 rated value • limited to 60 s switching at zero current maximum 162 A; Use minimum cross-section acc. to AC-1 rated value no-load switching frequency • at AC 5 000 1/h operating frequency	 up to 500 V for current peak value n=30 rated value 	18.5 kVA
• limited to 1 s switching at zero current maximum • limited to 5 s switching at zero current maximum • limited to 10 s switching at zero current maximum • limited to 30 s switching at zero current maximum • limited to 60 s switching at zero current maximum • limited to 60 s switching at zero current maximum • limited to 60 s switching at zero current maximum • limited to 60 s switching at zero current maximum 162 A; Use minimum cross-section acc. to AC-1 rated value 162 A; Use minimum cross-section acc. to AC-1 rated value 163 A; Use minimum cross-section acc. to AC-1 rated value 164 A; Use minimum cross-section acc. to AC-1 rated value 165 A; Use minimum cross-section acc. to AC-1 rated value	• up to 690 V for current peak value n=30 rated value	25 kVA
 limited to 5 s switching at zero current maximum limited to 10 s switching at zero current maximum limited to 30 s switching at zero current maximum limited to 60 s switching at zero current maximum limited to 60 s switching at zero current maximum limited to 60 s switching frequency at AC operating frequency 		
 limited to 10 s switching at zero current maximum limited to 30 s switching at zero current maximum limited to 60 s switching at zero current maximum limited to 60 s switching at zero current maximum no-load switching frequency at AC to AC-1 rated value to AC-1 rated value 5 000 1/h operating frequency 	-	
 limited to 30 s switching at zero current maximum limited to 60 s switching at zero current maximum no-load switching frequency at AC operating frequency 199 A; Use minimum cross-section acc. to AC-1 rated value 5 000 1/h 5 000 1/h	-	
 ◆ limited to 60 s switching at zero current maximum no-load switching frequency ◆ at AC operating frequency 5 000 1/h		
no-load switching frequency • at AC 5 000 1/h operating frequency	 limited to 30 s switching at zero current maximum 	
• at AC 5 000 1/h operating frequency		162 A; Use minimum cross-section acc. to AC-1 rated value
operating frequency		
		5 000 1/h
• at AC-1 maximum 1 000 1/h		
	• at AC-1 maximum	1 000 1/h

	750.4%
• at AC-2 maximum	750 1/h
• at AC-3 maximum	750 1/h
at AC-3e maximum	750 1/h
at AC-4 maximum Control circuit/ Control	250 1/h
	00
type of voltage of the control supply voltage	AC
control supply voltage at AC	220 \
at 50 Hz rated value	230 V
at 60 Hz rated value operating range factor control supply voltage rated value of	230 V
magnet coil at AC	
● at 50 Hz	0.8 1.1
● at 60 Hz	0.85 1.1
apparent pick-up power of magnet coil at AC	
● at 50 Hz	81 VA
● at 60 Hz	79 VA
inductive power factor with closing power of the coil	
• at 50 Hz	0.72
• at 60 Hz	0.74
apparent holding power of magnet coil at AC	
• at 50 Hz	10.5 VA
• at 60 Hz	8.5 VA
inductive power factor with the holding power of the coil	
• at 50 Hz	0.25
• at 60 Hz	0.28
closing delay	
• at AC	8 40 ms
opening delay	4. 40
• at AC	4 16 ms
arcing time	10 10 ms Standard A1 - A2
control version of the switch operating mechanism Auxiliary circuit	Standard AT - AZ
number of NC contacts for auxiliary contacts instantaneous	1
contact	
number of NO contacts for auxiliary contacts instantaneous contact	1
operational current at AC-12 maximum	10 A
operational current at AC-12 maximum operational current at AC-15	10 A
	10 A
operational current at AC-15	
operational current at AC-15 • at 230 V rated value	10 A
 operational current at AC-15 at 230 V rated value at 400 V rated value at 500 V rated value at 690 V rated value 	10 A 3 A
 operational current at AC-15 at 230 V rated value at 400 V rated value at 500 V rated value 	10 A 3 A 2 A
operational current at AC-15 • at 230 V rated value • at 400 V rated value • at 500 V rated value • at 690 V rated value operational current at DC-12 • at 24 V rated value	10 A 3 A 2 A 1 A
operational current at AC-15 • at 230 V rated value • at 400 V rated value • at 500 V rated value • at 690 V rated value operational current at DC-12 • at 24 V rated value • at 48 V rated value	10 A 3 A 2 A 1 A
operational current at AC-15 • at 230 V rated value • at 400 V rated value • at 500 V rated value • at 690 V rated value operational current at DC-12 • at 24 V rated value • at 48 V rated value • at 60 V rated value • at 60 V rated value	10 A 3 A 2 A 1 A 10 A 6 A 6 A
operational current at AC-15 • at 230 V rated value • at 400 V rated value • at 500 V rated value • at 690 V rated value operational current at DC-12 • at 24 V rated value • at 48 V rated value • at 60 V rated value • at 110 V rated value	10 A 3 A 2 A 1 A 10 A 6 A 6 A 6 A 3 A
operational current at AC-15 • at 230 V rated value • at 400 V rated value • at 500 V rated value • at 690 V rated value operational current at DC-12 • at 24 V rated value • at 48 V rated value • at 60 V rated value • at 110 V rated value • at 125 V rated value	10 A 3 A 2 A 1 A 10 A 6 A 6 A 3 A 2 A
operational current at AC-15 • at 230 V rated value • at 400 V rated value • at 500 V rated value • at 690 V rated value operational current at DC-12 • at 24 V rated value • at 48 V rated value • at 60 V rated value • at 60 V rated value • at 110 V rated value • at 125 V rated value • at 220 V rated value	10 A 3 A 2 A 1 A 10 A 6 A 6 A 3 A 2 A 1 A
operational current at AC-15 • at 230 V rated value • at 400 V rated value • at 500 V rated value • at 690 V rated value operational current at DC-12 • at 24 V rated value • at 48 V rated value • at 60 V rated value • at 110 V rated value • at 125 V rated value • at 220 V rated value • at 600 V rated value • at 600 V rated value	10 A 3 A 2 A 1 A 10 A 6 A 6 A 3 A 2 A
operational current at AC-15 • at 230 V rated value • at 400 V rated value • at 500 V rated value • at 690 V rated value operational current at DC-12 • at 24 V rated value • at 48 V rated value • at 60 V rated value • at 110 V rated value • at 125 V rated value • at 220 V rated value • at 600 V rated value • at 600 V rated value • at 600 V rated value	10 A 3 A 2 A 1 A 10 A 6 A 6 A 3 A 2 A 1 A 0.15 A
operational current at AC-15 • at 230 V rated value • at 400 V rated value • at 500 V rated value • at 690 V rated value operational current at DC-12 • at 24 V rated value • at 48 V rated value • at 60 V rated value • at 110 V rated value • at 125 V rated value • at 220 V rated value • at 600 V rated value • at 600 V rated value • at 220 V rated value • at 220 V rated value • at 600 V rated value • at 600 V rated value	10 A 3 A 2 A 1 A 10 A 6 A 6 A 3 A 2 A 1 A 10 A
operational current at AC-15 • at 230 V rated value • at 400 V rated value • at 500 V rated value • at 690 V rated value operational current at DC-12 • at 24 V rated value • at 48 V rated value • at 60 V rated value • at 110 V rated value • at 110 V rated value • at 125 V rated value • at 220 V rated value • at 600 V rated value	10 A 3 A 2 A 1 A 10 A 6 A 6 A 3 A 2 A 1 A 10 A 2 A 1 A 0.15 A
operational current at AC-15 • at 230 V rated value • at 400 V rated value • at 500 V rated value • at 690 V rated value operational current at DC-12 • at 24 V rated value • at 48 V rated value • at 60 V rated value • at 110 V rated value • at 110 V rated value • at 125 V rated value • at 220 V rated value • at 600 V rated value • at 600 V rated value • at 600 V rated value operational current at DC-13 • at 24 V rated value • at 48 V rated value • at 60 V rated value • at 60 V rated value	10 A 3 A 2 A 1 A 10 A 6 A 6 A 3 A 2 A 1 A 10 A 2 A 1 A 0.15 A
operational current at AC-15 • at 230 V rated value • at 400 V rated value • at 500 V rated value • at 690 V rated value operational current at DC-12 • at 24 V rated value • at 48 V rated value • at 60 V rated value • at 110 V rated value • at 125 V rated value • at 220 V rated value • at 600 V rated value operational current at DC-13 • at 24 V rated value • at 48 V rated value • at 60 V rated value	10 A 3 A 2 A 1 A 10 A 6 A 6 A 3 A 2 A 1 A 10 A 2 A 1 A 0.15 A
operational current at AC-15 • at 230 V rated value • at 400 V rated value • at 500 V rated value • at 690 V rated value operational current at DC-12 • at 24 V rated value • at 48 V rated value • at 60 V rated value • at 110 V rated value • at 125 V rated value • at 220 V rated value • at 600 V rated value • at 125 V rated value	10 A 3 A 2 A 1 A 10 A 6 A 6 A 3 A 2 A 1 A 0.15 A
operational current at AC-15 • at 230 V rated value • at 400 V rated value • at 500 V rated value • at 690 V rated value operational current at DC-12 • at 24 V rated value • at 48 V rated value • at 60 V rated value • at 110 V rated value • at 125 V rated value • at 220 V rated value • at 600 V rated value • at 148 V rated value • at 150 V rated value • at 110 V rated value • at 125 V rated value • at 125 V rated value • at 125 V rated value	10 A 3 A 2 A 1 A 10 A 6 A 6 A 3 A 2 A 1 A 0.15 A 10 A 2 A 2 A 1 A 0.9 A 0.3 A
operational current at AC-15 • at 230 V rated value • at 400 V rated value • at 500 V rated value • at 690 V rated value operational current at DC-12 • at 24 V rated value • at 48 V rated value • at 60 V rated value • at 110 V rated value • at 125 V rated value • at 220 V rated value • at 600 V rated value • at 600 V rated value • at 24 V rated value • at 25 V rated value • at 110 V rated value • at 125 V rated value • at 120 V rated value • at 120 V rated value	10 A 3 A 2 A 1 A 10 A 6 A 6 A 3 A 2 A 1 A 0.15 A 10 A 2 A 2 A 1 A 0.9 A 0.3 A 0.1 A
operational current at AC-15 • at 230 V rated value • at 400 V rated value • at 500 V rated value • at 690 V rated value operational current at DC-12 • at 24 V rated value • at 48 V rated value • at 60 V rated value • at 110 V rated value • at 110 V rated value • at 125 V rated value • at 220 V rated value • at 600 V rated value • at 600 V rated value • at 24 V rated value operational current at DC-13 • at 24 V rated value • at 48 V rated value • at 110 V rated value • at 125 V rated value • at 220 V rated value • at 125 V rated value • at 120 V rated value • at 120 V rated value • at 600 V rated value • at 600 V rated value	10 A 3 A 2 A 1 A 10 A 6 A 6 A 3 A 2 A 1 A 0.15 A 10 A 2 A 2 A 1 A 0.9 A 0.3 A
operational current at AC-15 • at 230 V rated value • at 400 V rated value • at 500 V rated value • at 690 V rated value operational current at DC-12 • at 24 V rated value • at 48 V rated value • at 60 V rated value • at 110 V rated value • at 125 V rated value • at 600 V rated value • at 24 V rated value • at 25 V rated value • at 110 V rated value • at 125 V rated value • at 120 V rated value	10 A 3 A 2 A 1 A 10 A 6 A 6 A 3 A 2 A 1 A 0.15 A 10 A 2 A 2 A 1 A 0.9 A 0.3 A 0.1 A

• at 480 V rated value	34 A
at 600 V rated value	27 A
yielded mechanical performance [hp]	
 for single-phase AC motor 	
— at 110/120 V rated value	3 hp
— at 230 V rated value	5 hp
 for 3-phase AC motor 	
— at 200/208 V rated value	10 hp
— at 220/230 V rated value	10 hp
 — at 460/480 V rated value 	25 hp
— at 575/600 V rated value	25 hp
contact rating of auxiliary contacts according to UL	A600 / P600
Short-circuit protection	
design of the fuse link	
 for short-circuit protection of the main circuit 	
 — with type of coordination 1 required 	gG: 125A (690V,100kA), aM: 50A (690V,100kA), BS88: 125A (415V,80kA)
 — with type of assignment 2 required 	gG: 50A (690V,100kA), aM: 25A (690V, 100kA), BS88: 50A (415V, 80kA)
• for short-circuit protection of the auxiliary switch required	gG: 10 A (500 V, 1 kA)
Installation/ mounting/ dimensions	
mounting position	+/-180° rotation possible on vertical mounting surface; can be tilted forward and
	backward by +/- 22.5° on vertical mounting surface
fastening method	screw and snap-on mounting onto 35 mm DIN rail according to DIN EN 60715
fastening method side-by-side mounting	Yes
height	85 mm
width	45 mm
depth	97 mm
required spacing	
 with side-by-side mounting 	
— forwards	10 mm
— upwards	10 mm
— downwards	10 mm
— at the side	0 mm
 for grounded parts 	
— forwards	10 mm
— upwards	10 mm
— at the side	6 mm
— downwards	10 mm
for live parts	
— forwards	10 mm
— upwards	10 mm
— downwards	10 mm
— at the side	6 mm
Connections/ Terminals	
type of electrical connection	
for main current circuit	screw-type terminals
for auxiliary and control circuit	screw-type terminals
at contactor for auxiliary contacts	Screw-type terminals
of magnet coil	Screw-type terminals
type of connectable conductor cross-sections	
for main contacts	
— solid	2x (1 2.5 mm²), 2x (2.5 10 mm²)
— solid or stranded	2x (1 2.5 mm²), 2x (2.5 10 mm²)
 finely stranded with core end processing 	2x (1 2.5 mm²), 2x (2.5 6 mm²), 1x 10 mm²
for AWG cables for main contacts	2x (16 12), 2x (14 8)
connectable conductor cross-section for main contacts	
• solid	1 10 mm²
stranded	1 10 mm²
finely stranded with core end processing	1 10 mm²
connectable conductor cross-section for auxiliary contacts	
solid or stranded	0.5 2.5 mm²

 finely stranded with core end processing 	0.5 2.5 mm²
type of connectable conductor cross-sections	
for auxiliary contacts	
— solid or stranded	2x (0.5 1.5 mm²), 2x (0.75 2.5 mm²)
finely stranded with core end processing	2x (0.5 1.5 mm²), 2x (0.75 2.5 mm²)
for AWG cables for auxiliary contacts	2x (20 16), 2x (18 14)
AWG number as coded connectable conductor cross section	ZX (20 10), ZX (10 11)
 for main contacts 	16 8
 for auxiliary contacts 	20 14
Safety related data	
product function	
 mirror contact according to IEC 60947-4-1 	Yes
suitability for use safety-related switching OFF	Yes; applies only to contactor operating mechanism
proportion of dangerous failures	
 with low demand rate according to SN 31920 	40 %
 with high demand rate according to SN 31920 	73 %
B10 value with high demand rate according to SN 31920	1 000 000
failure rate [FIT] with low demand rate according to SN 31920	100 FIT
IEC 61508	
T1 value	
 for proof test interval or service life according to IEC 61508 	20 a
Electrical Safety	
protection class IP on the front according to IEC 60529	IP20
touch protection on the front according to IEC 60529	finger-safe, for vertical contact from the front
Approvals Certificates	

General Product Approval







Confirmation





General Product Approval EMV Test Certificates Marine / Shipping

<u>KC</u>





Type Test Certificates/Test Report

Special Test Certificate



Marine / Shipping other











Miscellaneous

other Environment

<u>Confirmation</u> <u>Confirmation</u>



Further information

Information on the packaging

https://support.industry.siemens.com/cs/ww/en/view/109813875

Information- and Downloadcenter (Catalogs, Brochures,...)

https://www.siemens.com/ic10

Industry Mall (Online ordering system)

https://mall.industry.siemens.com/mall/en/en/Catalog/product?mlfb=3RT2028-1AL20

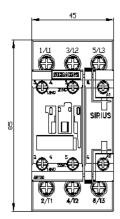
Cax online generator

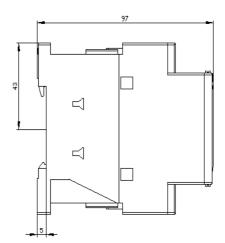
Service&Support (Manuals, Certificates, Characteristics, FAQs,...) https://support.industry.siemens.com/cs/ww/en/ps/3RT2028-1AL20

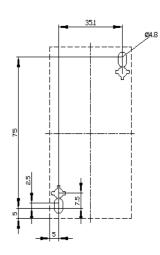
Image database (product images, 2D dimension drawings, 3D models, device circuit diagrams, EPLAN macros, ...) http://www.automation.siemens.com/bilddb/cax_de.aspx?mlfb=3RT2028-1AL20&lang=en

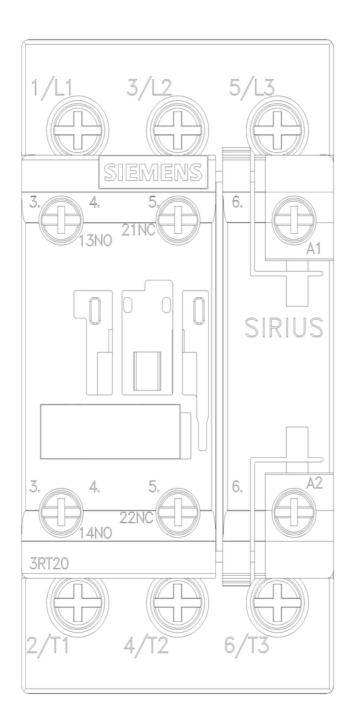
Characteristic: Tripping characteristics, I2t, Let-through current

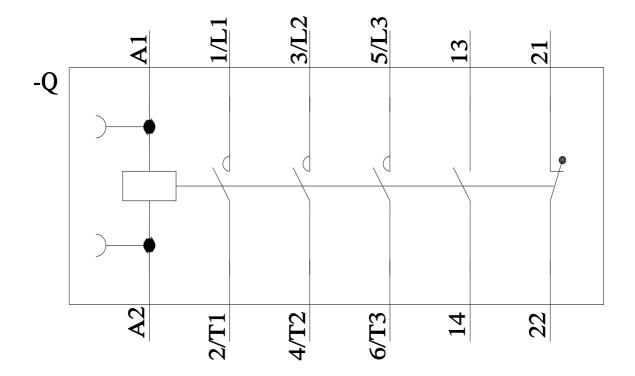
Further characteristics (e.g. electrical endurance, switching frequency)
http://www.automation.siemens.com/bilddb/index.aspx?view=Search&mlfb=3RT2028-1AL20&objecttype=14&gridview=view1











last modified: 1/17/2024 🖸