## **SIEMENS**

Data sheet 3RU2116-1HB0



OVERLOAD RELAY 5.5...8.0 A FOR MOTOR PROTECTION SZ S00, CLASS 10, F. MOUNTING ONTO CONTACTOR MAIN CIRCUIT: SCREW TERMINAL AUX. CIRCUIT: SCREW TERMINAL MANUAL-AUTOMATIC-RESET

Product brand name	SIRIUS
Product designation	thermal overload relay
Product type designation	3RU2

General technical data	
Size of overload relay	S00
Size of contactor can be combined company-specific	S00
Power loss [W] total typical	6 W
Insulation voltage with degree of pollution 3 rated value	690 V
Surge voltage resistance rated value	6 kV
maximum permissible voltage for safe isolation	
<ul> <li>in networks with grounded star point between auxiliary and auxiliary circuit</li> </ul>	440 V
<ul> <li>in networks with grounded star point between auxiliary and auxiliary circuit</li> </ul>	440 V
<ul> <li>in networks with grounded star point between main and auxiliary circuit</li> </ul>	440 V
<ul> <li>in networks with grounded star point between main and auxiliary circuit</li> </ul>	440 V
Protection class IP	

Ambient conditions	
Installation altitude at height above sea level	
• maximum	2 000 m
Ambient temperature	
<ul><li>during operation</li></ul>	-40 +70 °C
during storage	-55 +80 °C
during transport	-55 +80 °C
Temperature compensation	-40 +60 °C

Main circuit	
Number of poles for main current circuit	3
Adjustable pick-up value current of the current-	5.5 8 A
dependent overload release	
Operating voltage	
• rated value	690 V
<ul> <li>at AC-3 rated value maximum</li> </ul>	690 V
Operating frequency rated value	50 60 Hz
Operating current rated value	8 A
Operating power at AC-3	
• at 400 V rated value	3 kW
• at 500 V rated value	4 kW
• at 690 V rated value	5.5 kW

Auxiliary circuit	
Design of the auxiliary switch	integrated
Number of NC contacts	
<ul> <li>for auxiliary contacts</li> </ul>	1
— Note	for contactor disconnection
Number of NO contacts	
<ul> <li>for auxiliary contacts</li> </ul>	1
— Note	for message "Tripped"
Number of CO contacts	
<ul> <li>for auxiliary contacts</li> </ul>	0
Operating current of auxiliary contacts at AC-15	
● at 24 V	3 A

• at 110 V	3 A
● at 120 V	3 A
● at 125 V	3 A
● at 230 V	2 A
● at 400 V	1 A
Operating current of auxiliary contacts at DC-13	
● at 24 V	2 A
● at 110 V	0.22 A
● at 125 V	0.22 A
● at 220 V	0.11 A
Contact rating of auxiliary contacts according to UL	B600 / R300

Protective and monitoring functions	
Trip class	CLASS 10
Design of the overload release	thermal

# UL/CSA ratings Full-load current (FLA) for three-phase AC motor

at 480 V rated valueat 600 V rated value8 A

nstallation/ mounting/ dimensions  Mounting position	any
	•
Mounting type	direct mounting
Height	76 mm
Width	45 mm
Depth	70 mm
Required spacing	
<ul><li>with side-by-side mounting</li></ul>	
— forwards	0 mm
— Backwards	0 mm
— upwards	6 mm
— downwards	6 mm
— at the side	6 mm
• for grounded parts	
— forwards	0 mm
— Backwards	0 mm
— upwards	6 mm
— at the side	6 mm
— downwards	6 mm
• for live parts	
— forwards	0 mm
— Backwards	0 mm

— downwards	6 mm
— at the side	6 mm

No
screw-type terminals
screw-type terminals
Top and bottom
2x (0,5 1,5 mm²), 2x (0,75 2,5 mm²), 2x 4 mm²
2x (0.5 1.5 mm²), 2x (0.75 2.5 mm²)
2x (20 16), 2x (18 14), 2x 12
2x (0,5 1,5 mm²), 2x (0,75 2,5 mm²)
2x (0.5 1.5 mm²), 2x (0.75 2.5 mm²)
2x (20 16), 2x (18 14)
0.8 1.2 N·m
0.8 1.2 N·m
Diameter 5 6 mm
Pozidriv PZ 2
M3
M3
50 FIT
2 280 y

Safety related data	
Failure rate [FIT]	
<ul> <li>with low demand rate acc. to SN 31920</li> </ul>	50 FIT
MTTF with high demand rate	2 280 y
T1 value for proof test interval or service life acc. to IEC 61508	20 y

Display	
Display version	
<ul> <li>for switching status</li> </ul>	Slide switch
Certificates/approvals	
Gertinicates/approvais	

### **General Product Approval**















IECEx

Dec	laration	of
Con	formity	

Test Certificates

Marine / Shipping











Railway



Marine / Shipping



Confirmation

other

Vibration and Shock

#### Further information

Information- and Downloadcenter (Catalogs, Brochures,...)

http://www.siemens.com/industrial-controls/catalogs

Industry Mall (Online ordering system)

https://mall.industry.siemens.com/mall/en/en/Catalog/product?mlfb=3RU2116-1HB0

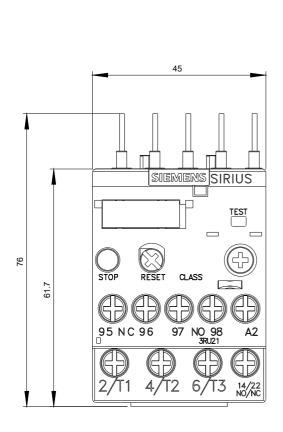
Cax online generator

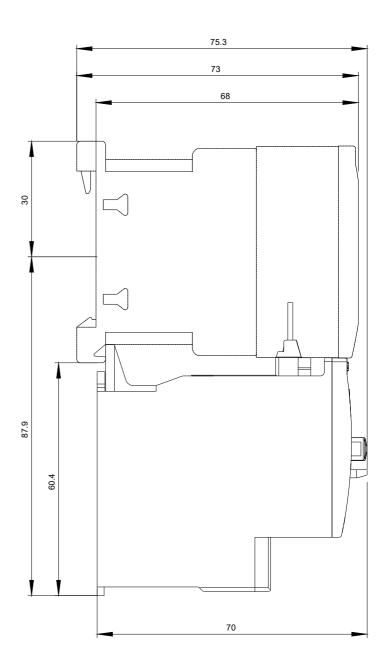
http://support.automation.siemens.com/WW/CAXorder/default.aspx?lang=en&mlfb=3RU2116-1HB0

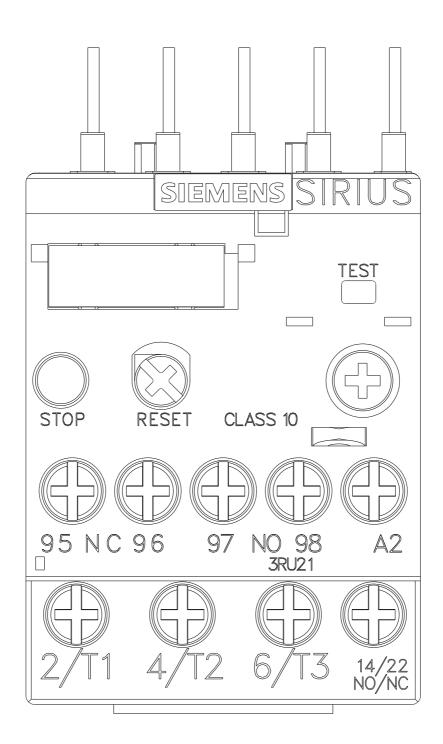
Service&Support (Manuals, Certificates, Characteristics, FAQs,...)

 $\underline{\text{https://support.industry.siemens.com/cs/ww/en/ps/3RU2116-1HB0}}$ 

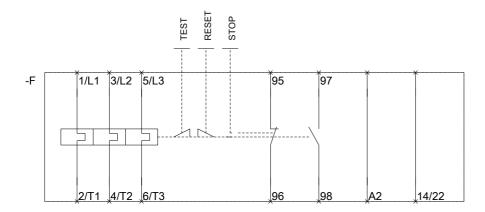
Image database (product images, 2D dimension drawings, 3D models, device circuit diagrams, EPLAN macros, ...) <a href="http://www.automation.siemens.com/bilddb/cax\_de.aspx?mlfb=3RU2116-1HB0&lang=en">http://www.automation.siemens.com/bilddb/cax\_de.aspx?mlfb=3RU2116-1HB0&lang=en</a>







### MEBIERRS



last modified: 10/13/2017